

Your version of the **OurSCHOOL** student survey measures 21 indicators based on the most recent research on school and classroom effectiveness. This report provides highlights based on data from 104 students in this school that participated in the survey between 9 Nov. 2016 and 30 Nov. 2016. The number of students by grade level is:

grade 4: 35 grade 5: 37 grade 6: 32

The bar charts show the results by grade for grades with at least 5 students. These are compared with Canadian norms, which are based on last year's results for all students using the OurSCHOOL survey at the grade levels found in this school. For details on the survey see www.thelearningbar.com.

Social-Emotional Outcomes

Student participation in school sports

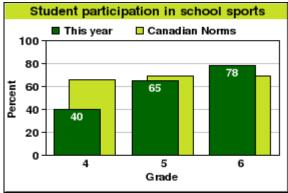
Students who play sports with an instructor at school, other than in a gym class.

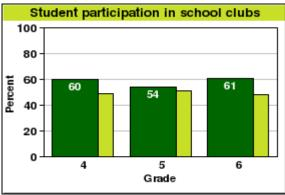
- 61% of students in this school had a high rate of participation in sports; the Canadian norm for these grades is 68%.
- 58% of the girls and 62% of the boys in this school had a high rate of participation in sports. The Canadian norm for girls is 66% and for boys is 70%.

Student participation in school clubs

Students who take part in art, drama, or music groups; school clubs; or a school committee.

- 58% of students in this school had a high rate of participation in clubs; the Canadian norm for these grades is 49%.
- 84% of the girls and 38% of the boys in this school had a high rate of participation in clubs. The Canadian norm for girls is 57% and for boys is 42%.







Social-Emotional Outcomes

Students with a positive sense of belonging

Students who feel accepted and valued by their peers and by others at their school.

- 83% of students in this school had a high sense of belonging; the Canadian norm for these grades is 86%.
- 86% of the girls and 81% of the boys in this school had a high sense of belonging. The Canadian norm for girls is 86% and for boys is 85%.



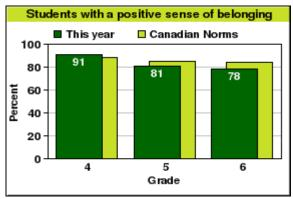
Students who have friends at school they can trust and who encourage them to make positive choices.

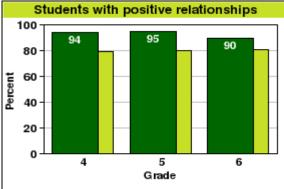
- In this school, 93% of students had positive relationships; the Canadian norm for these grades is 80%.
- 95% of the girls and 91% of the boys in this school had positive relationships. The Canadian norm for girls is 84% and for boys is 77%.

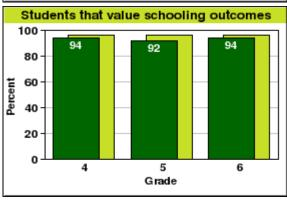
Students that value schooling outcomes

Students who believe that education will benefit them personally and economically, and will have a strong bearing on their future.

- 93% of students in this school valued school outcomes; the Canadian norm for these grades is 96%.
- 93% of the girls and 93% of the boys in this school valued school outcomes. The Canadian norm for girls is 97% and for boys is 95%.









Social-Emotional Outcomes

Students with positive homework behaviours

Students who do homework for their classes with a positive attitude and in a timely manner.

- In this school, 73% of students had positive homework behaviours.
- 84% of the girls and 63% of the boys in this school had positive homework behaviours.

Students with positive behaviour at school

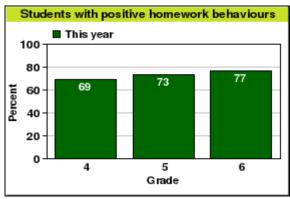
Students that do not get in trouble at school for disruptive or inappropriate behaviour.

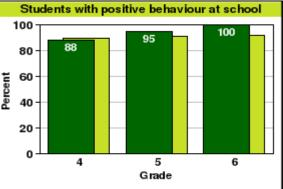
- In this school, 94% of students had positive behaviour; the Canadian norm for these grades is 91%.
- 93% of the girls and 95% of the boys in this school with positive student behaviour at school. The Canadian norm for girls is 95% and for boys is 87%.

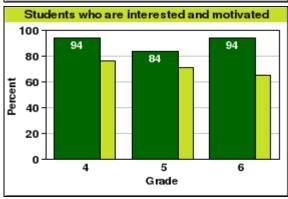
Students who are interested and motivated

Students who are interested and motivated in their learning.

- 90% of students in this school were interested and motivated; the Canadian norm for these grades is 71%.
- 93% of the girls and 88% of the boys in this school were interested and motivated. The Canadian norm for girls is 74% and for boys is 68%.









Social-Emotional Outcomes

Effort

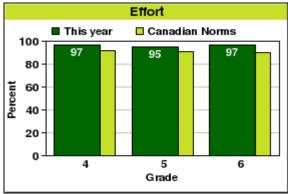
Students who try hard to succeed in their learning.

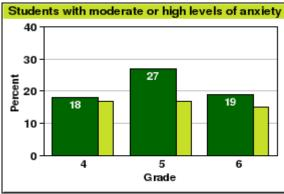
- 96% of students in this school tried hard to succeed; the Canadian norm for these grades is 91%.
- 98% of the girls and 95% of the boys in this school tried hard to succeed. The Canadian norm for girls is 93% and for boys is 89%.

Students with moderate or high levels of anxiety

Students who have intense feelings of fear, intense anxiety, or worry about particular events or social situations.

- 21% of students in this school had moderate to high levels of anxiety; the Canadian norm for these grades is 16%.
- 22% of the girls and 21% of the boys in this school had moderate to high levels of anxiety. The Canadian norm for girls is 20% and for boys is 13%.







Physical Health Outcomes

Students meeting and nearly meeting Canada's Food Guide

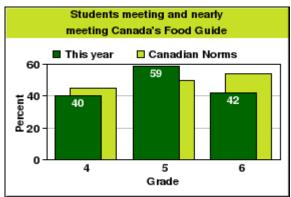
The percentage of students that meet or nearly meet Canada's Food Guide.

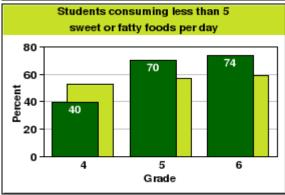
- 48% of students in this school met or nearly met Canada's Food Guide; the Canadian norm for these grades is 50%.
- 40% of the girls and 53% of the boys in this school met or nearly met Canada's Food Guide. The Canadian norm for girls is 48% and for boys is 52%.

Students consuming less than 5 sweet or fatty foods per day

The percentage of students that consume less than 5 sweet or fatty foods per day.

- 61% of students in this school consumed less than 5 sweet or fatty foods per day; the Canadian norm for these grades is 56%.
- 78% of the girls and 47% of the boys in this school consumed less than 5 sweet or fatty foods per day. The Canadian norm for girls is 62% and for boys is 51%.







DRIVERS of Student Outcomes

Effective Learning Time

Important concepts are taught well, class time is used efficiently, and homework and evaluations support course objectives.

- In this school, students rated effective classroom learning time 8.5 out of 10; the Canadian norm for these grades is 8.1.
- In this school, effective classroom learning time was rated 8.5 out of 10 by girls and 8.4 out of 10 by boys. The Canadian norm for girls is 8.2 and for boys is 8.



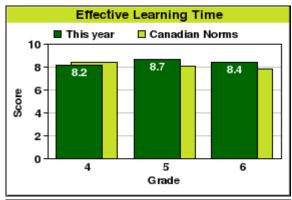
Students who find classroom instruction relevant to their everyday lives.

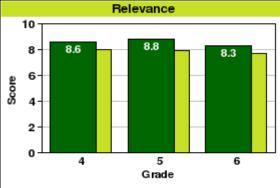
- In this school, students rated relevance 8.6 out of 10; the Canadian norm for these grades is 7.9.
- In this school, relevance was rated 8.8 out of 10 by girls and 8.4 out of 10 by boys. The Canadian norm for girls is 8 and for boys is 7.8.

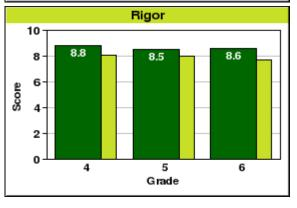
Rigor

Students who find the classroom instruction is well-organized, with a clear purpose, and with immediate and appropriate feedback that helps them learn.

- In this school, students rated rigor 8.6 out of 10; the Canadian norm for these grades is 7.9.
- In this school, rigor was rated 8.6 out of 10 by girls and 8.6 out of 10 by boys. The Canadian norm for girls is 8 and for boys is 7.9.







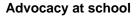


DRIVERS of Student Outcomes

Feel safe attending this school

Students who feel safe at school as well as going to and from school.

- 79% of students felt safe attending the school; the Canadian norm for these grades is 68%.
- 77% of the girls and 80% of the boys felt safe attending the school. The Canadian norm for girls is 67% and for boys is 68%.



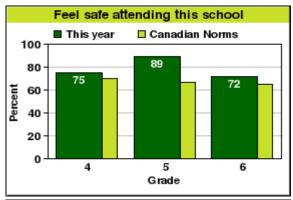
Students who feel they have someone at school who consistently provides encouragement and can be turned to for advice.

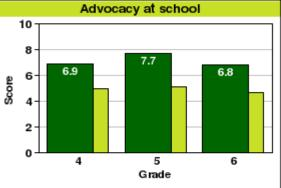
- In this school, students rated advocacy at school 7.2 out of 10; the Canadian norm for these grades is 4.9.
- In this school, advocacy at school was rated 6.8 out of 10 by girls and 7.4 out of 10 by boys. The Canadian norm for girls is 4.9 and for boys is 5.

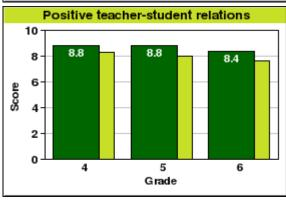
Positive teacher-student relations

Students who feel teachers are responsive to their needs, and encourage independence with a democratic approach.

- In this school, positive teacher-student relations were rated 8.6 out of 10; the Canadian norm for these grades is 7.9.
- In this school, positive teacher-student relations were rated 8.6 out of 10 by girls and 8.6 out of 10 by boys. The Canadian norm for girls is 8.1 and for boys is 7.8.









DRIVERS of Student Outcomes

Positive learning climate

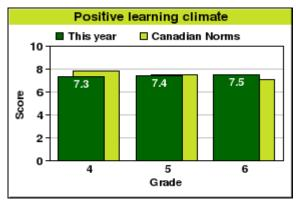
There are clear rules and expectations for classroom behaviour. Students understand these and teachers maintain high expectations that they be followed.

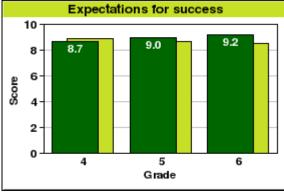
- In this school, students rated disciplinary climate of the classroom 7.4 out of 10; the Canadian norm for these grades is 7.4.
- In this school, disciplinary climate of the classroom was rated 7.4 out of 10 by girls and 7.4 out of 10 by boys. The Canadian norm for girls is 7.5 and for boys is 7.4.

Expectations for success

The school staff emphasizes academic skills and hold high expectations for all students to succeed.

- In this school, students rated teachers' expectations for academic success 8.9 out of 10; the Canadian norm for these grades is 8.7.
- In this school, teachers' expectations for academic success were rated 8.9 out of 10 by girls and 8.9 out of 10 by boys. The Canadian norm for girls is 8.8 and for boys is 8.6.





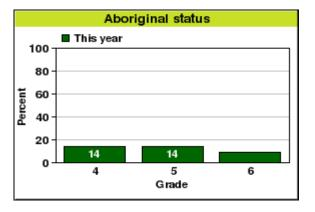


Demographic Factors

Aboriginal status

Students who are of Aboriginal origin, that is, North American Indian, Métis, or Inuk.

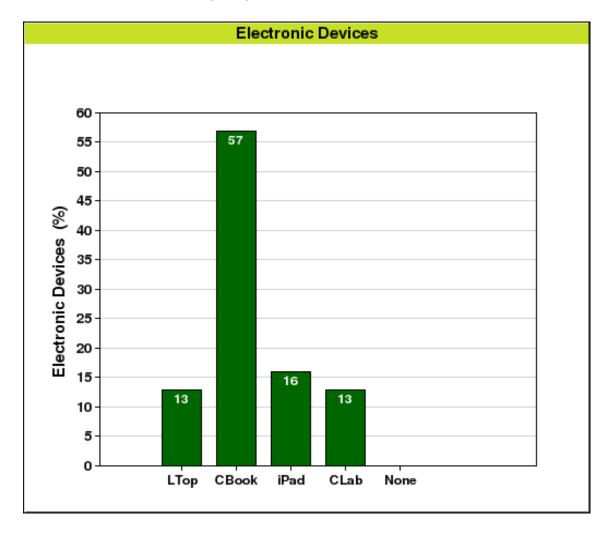
- 12% of students in this school are of Aboriginal origin.
- 18% of the girls and 9% of the boys in this school are of Aboriginal origin.



Multiple Choice Question

Students were asked: "There are many electronic devices available to use for learning at school. Which device do you feel is most useful in helping you to learn?"

- Laptop (LTop)
- Chromebook (CBook)
- iPad (iPad)
- Computers in the lab (CLab)
- I don't find electronic devices useful (None)



Multiple Choice Question

Students were asked: "Do you have opportunities in your class to be a leader?"

- Yes (Yes)
- No (No)

